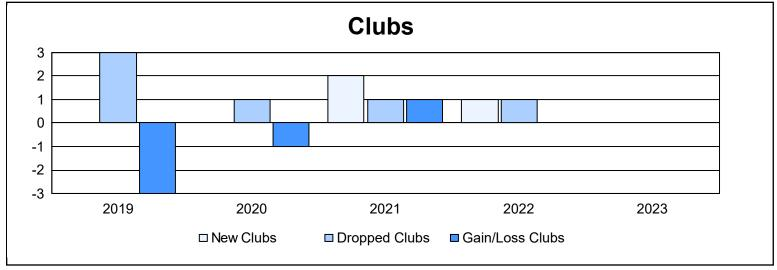
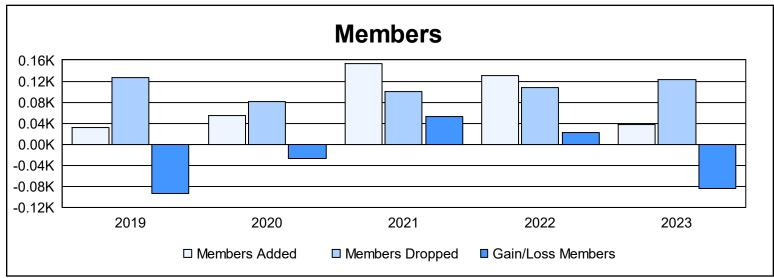
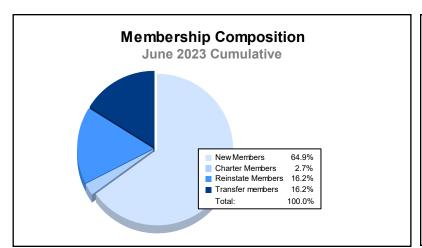
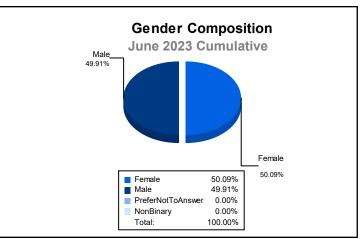
District O 4 As of June 2023 Cumulative

Year	New Clubs	Dropped Clubs	Gain/ Loss Clubs	New Members	Charter Members	Reinstate Members	Transfer Members	Total Member Added	Total Members Dropped	Gain/ Loss Members
2018-2019	0	3	-3	27	3	2	0	32	126	-94
2019-2020	0	1	-1	43	0	2	9	54	81	-27
2020-2021	2	1	1	105	46	0	2	153	100	53
2021-2022	1	1	0	88	32	6	5	131	108	23
2022-2023	0	0	0	24	1	6	6	37	122	-85
Average	1	1	-1	57	16	3	4	81	107	-26









MBR0065 Page 2 of 2 5/10/2024 0:27:32PM